passion for precision



# **NX face-finishing milling cutter**

Finishing plane surfaces to perfection





Available online

FRAISA ToolExpert® FRAISA's **NX face-finishing cutter** is the latest innovation in finishing. The new milling cutter mills plane surfaces that are both visually and measurably of top quality. The secret lies in its axially and radially offset finish-cutting edge. Thanks to this offset, the finish-cutting edge cuts a precisely defined cross-section of chip measuring just a few hundredths of a millimeter. The finish-cutting edge is designed exactly for this chip cross-section and produces brilliant surface qualities.

The NX face-finishing cutter enables you to machine parts to surface roughness qualities of Ra < 0.1 μm. For many parts, this eliminates any need for a further process step as grinding is no longer necessary. The great advantage: The part can be finished in the same process on the same machine, saving considerable cost and time.

The **NX face-finishing cutter** has been designed so that even small, unavoidable radial deflections of the tool do not affect the machining result

Since a perfect transition is often desired between the base and the wall, the **NX face-finishing cutter** also has short cutting edges at its circumference, so that step-free transitions can be created.

If you **value** outstanding surface roughness qualities or want to embellish visible components, you will be amazed by what FRAISA's new **NX** technology has to offer.

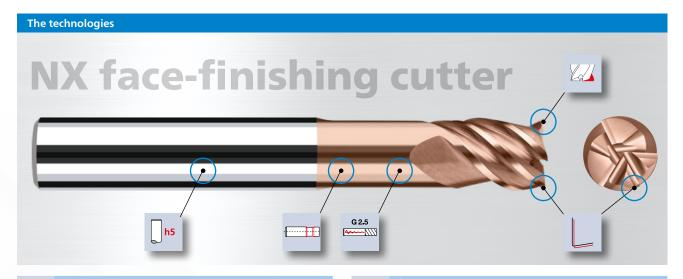
#### The advantages:

- Top surface quality
   Visually and measurably
   much better surface roughness quality than with
   conventional tools
- Reduced process costs
   Times for finishing processes such as grinding or polishing are cut significantly
- Easy to use
   Tools can be used for normal
   2D facing or for pocket
   milling
- FRAISA ToolExpert<sup>®</sup> cutting data calculator for quick and easy provision of cutting data
- Ideal life cycle with FRAISA ToolCare® tool management, FRAISA ReTool® tool reconditioning, and FRAISA ReTool®Blue tool recycling

[2]

## The technologies of the NX face-finishing

New feature combines with tried and trusted: The new technology of cutters with a face-finishing cutting edge is characterized by the fact that an additional cutting edge is ground between the existing ones. Thanks to the high-precision shank, the smooth transitions and fine balancing, the tool functions superbly.





#### Milling tool with a partially polished blade

- Reinforcement of the exposed cutting corner
- Absorption of high cutting forces



#### Smooth transitions

- The shaft-neck-cutting edge transitions are fitted with smooth gradients and radii
- Improved tool rigidity and therefore less radial deflection
- Minimal step formation with several infeed depths
- Higher mechanical load and therefore improved performance



#### **Finely balanced tools**

- Finely balanced tools at least G2.5 at n = 20,000 rpm or permissible residual imbalance < 1 gmm</li>
- Reduction or elimination of the balancing process in the case of finely balanced clamping devices
- Improved surface quality as a result of increased running smoothness and fewer vibrations
- Increase in the service life of the machine spindle



#### Milling tool with shank of h5 tolerance

- High concentric and eccentric precision
- Optimal for modern precision chucks

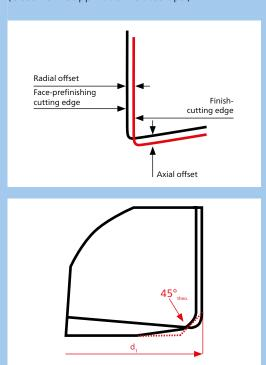


#### **Face-finishing cutting edge**

- Tool with special cutting edge for face finishing
- Top quality plane surfaces can be machined

Tools with the face-finishing cutting edge have a theoretical 45° chamfer  $(45^{\circ}_{\text{theo}})$ . This value is indicated for each diameter in the data table of the catalog page and is indicated as the tool chamfer for CNC/CAM programming. During machining, however, a minimal amount of rest material is produced due to the difference of  $45^{\circ}_{\text{theo}}$ , to the effective tool contour.

(Observe the application related tips.)




# NX face-finishing cutter for the very best surface quality – visually and measurably

#### Choosing the right strategy

If you want to obtain surface finishes of the highest quality, it is crucial you choose the right strategy. The following requirements should be taken into account:

- Fluid movements, the tool should never stand still
- No sharp corners if possible
- Reduce the feed rate in corners



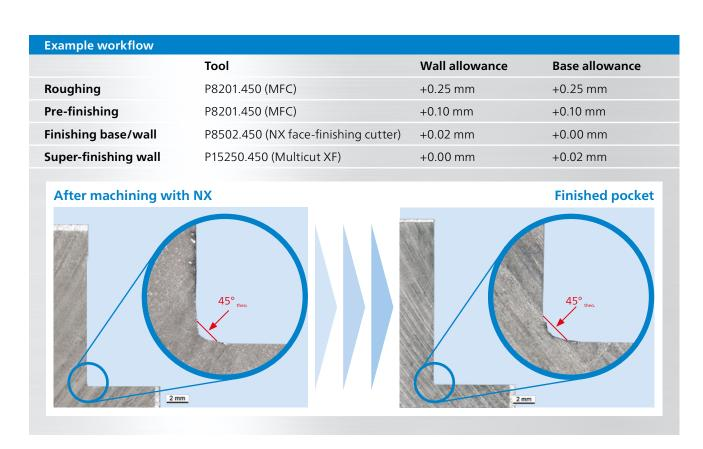


# Application tips for tools with a face-finishing cutting edge

#### **Pocket machining**

The right workflow is important to minimize the amount of rest material in the corners of a pocket or step. Our product developers therefore recommend prefinishing after roughing and then finishing the base first before the wall.

The **NX face-finishing cutter** will mill the base and the wall together. Machining of the base is then complete. The wall still has a minimal allowance and is then finished with a finishing tool.



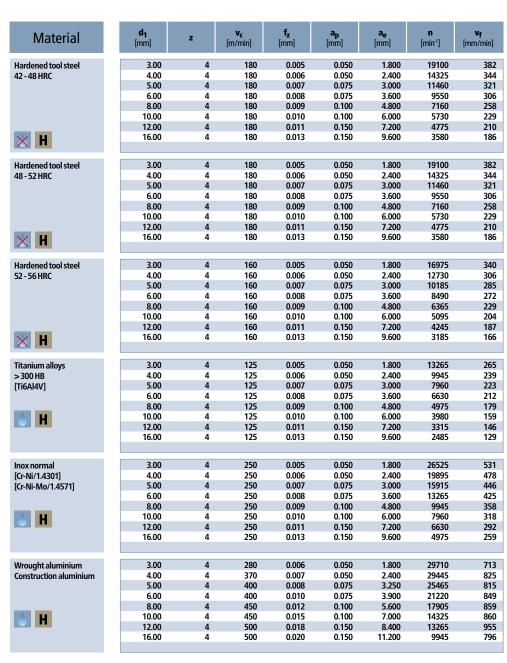
#### Measuring the tools

When measuring the tool on the machine using a laser, it is very important to specify the correct tool offset. To measure the diameter, a length offset  $\mathbf{L}_{\text{off}}$  of at least  $\mathbf{h}$  must be specified – FRAISA recommends an  $\mathbf{L}_{\text{off}}$  of 1–2 mm.

Machining precision also requires taking a close look at the radius offset. Why? The lowest point of the tool is not at the cutting-edge corner, but a few tenths of a millimeter towards the center. A radial offset  $\mathbf{R}_{\text{off}}$  of  $\mathbf{c}$  must therefore be specified in the tool table.

Radial cutting depth ae <sub>max</sub> for plane surfaces with tools with a face-finishing cutting edge					
<b>d</b> <sub>1</sub> [mm]	<b>h</b> [mm]	<b>b</b> [mm]	<b>c</b> [mm]	ae <sub>max</sub> [mm]	
3	0.02	0.10	0.20	2.60	
4	0.02	0.10	0.20	3.60	45° theo.
5	0.02	0.10	0.20	4.60	
6	0.02	0.10	0.20	5.60	
8	0.03	0.20	0.35	7.30	b h
10	0.03	0.20	0.35	9.30	
12	0.04	0.30	0.50	11.00	d,
16	0.04	0.30	0.50	15.00	





# FRAISA ReTool\* – Industrial tool reconditioning with performance guarantee

**FRAISA ReTool**\* offers an all-round service that restores your used tools to their original performance level and optimizes your processes. FRAISA and third-party tools are reconditioned using the very latest technology – and in a resource-friendly way. The outcome: mint-condition tools as productive as they were the first day they were used. And to make things even better, your level of investment is lower than if you were to buy new tools, you increase your productivity and you save costs.

### Over 30 years' experience in tool reconditioning:

Our competence center in Germany is Europe's largest service center for carbide milling tools.



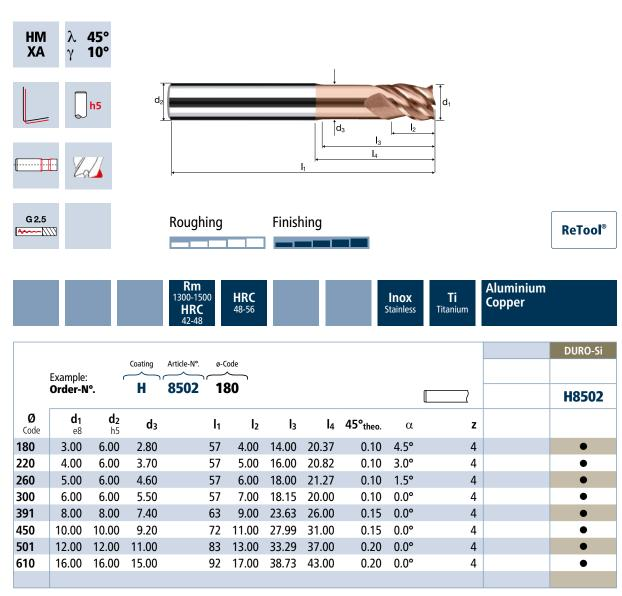


Video on our service product: FRAISA ReTool\*

### Cylindrical/Square end mills NX

Face finishing, normal version, neck





# FRAISA ReTool\* – a performance guarantee founded on integrated development of the tools and the reconditioning process

We guarantee that following their reconditioning with **FRAISA ReTool**\*, your used tools will be restored to the original performance level they had when new. Our ability to provide this performance guarantee is a priority of our team of experts right from very early on in product development.

That's why the development of the reconditioning process is an integral part of the development phase, alongside the actual product tests and calculating the cutting data. Strict rules apply: the **FRAISA ReTool** process is approved only if we are able to fulfil our performance guarantee 100%.







Scan this QR code to access more information about the FRAISA GROUP.



The fastest way to our E-Shop.

#### **FRAISA SA**

mail.ch@fraisa.com | fraisa.com |

You can also find us at:

facebook.com/fraisagroup youtube.com/fraisagroup

linkedin.com/company/fraisa instagram.com/fraisagroup/



